INTERNATIONAL AUDIO LABORATORIES ERLANGEN



Lecture

**Music Processing** 

## **Music Representations**


#### **Meinard Müller**

International Audio Laboratories Erlangen meinard.mueller@audiolabs-erlangen.de





#### **Book: Fundamentals of Music Processing**



Meinard Müller Fundamentals of Music Processing Audio, Analysis, Algorithms, Applications 483 p., 249 illus., hardcover ISBN: 978-3-319-21944-8 Springer, 2015

Accompanying website: www.music-processing.de

#### **Book: Fundamentals of Music Processing**


Chapter		Music Processing Scenario
1	<u> </u>	Music Represenations
2		Fourier Analysis of Signals
3		Music Synchronization
4		Music Structure Analysis
5		Chord Recognition
6		Tempo and Beat Tracking
7		Content-Based Audio Retrieval
8		Musically Informed Audio Decomposition

Meinard Müller

Fundamentals of Music Processing Audio, Analysis, Algorithms, Applications 483 p., 249 illus., hardcover ISBN: 978-3-319-21944-8 Springer, 2015

Accompanying website: www.music-processing.de

#### **Book: Fundamentals of Music Processing**



Meinard Müller

Fundamentals of Music Processing Audio, Analysis, Algorithms, Applications 483 p., 249 illus., hardcover ISBN: 978-3-319-21944-8 Springer, 2015

Accompanying website: www.music-processing.de

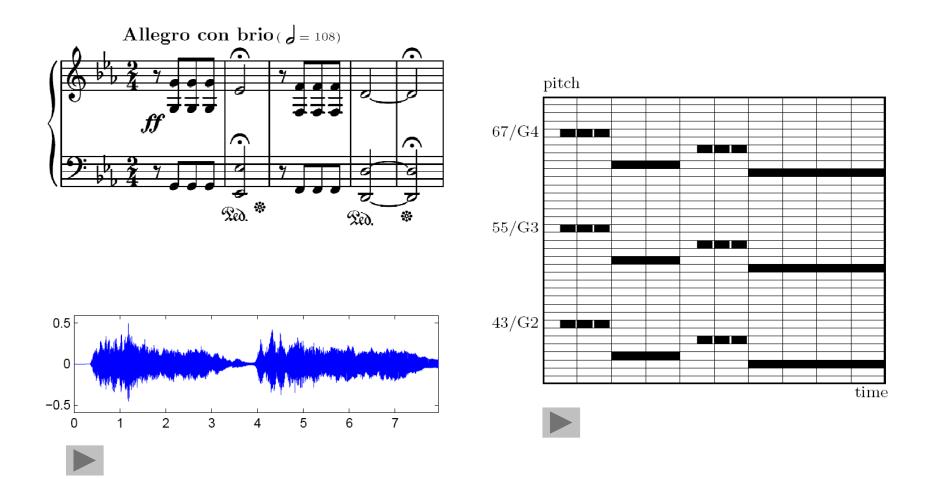
#### **Chapter 1: Music Representations**

- 1.1 Sheet Music Representations
- 1.2 Symbolic Representations
- 1.3 Audio Representation
- 1.4 Further Notes



Musical information can be represented in many different ways. In Chapter 1, we consider three widely used music representations: sheet music, symbolic, and audio representations. This first chapter also introduces basic terminology that is used throughout the book. In particular, we discuss musical and acoustic properties of audio signals including aspects such as frequency, pitch, dynamics, and timbre.

#### **Music Representations**



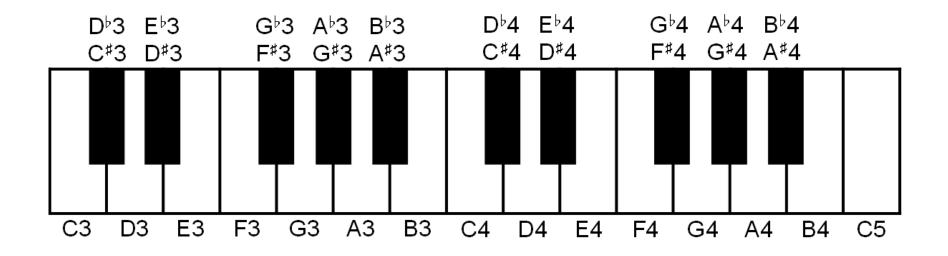
#### **Music Representations**

- Sheet music representation
  - visual description of a musical score
  - image format (printed or scanned)
- Symbolic representations
  - description based on entities with explicit musical meaning
  - given in digital format that can be parsed by a computer
- Audio representation
  - physical description
  - encoding of sound wave

- Graphical-textual encoding of musical parameters
  - notes (onsets, pitches, durations)
  - tempo, measure, dynamics
  - instrumentation
- Guide for performing music
- Leaves freedom for various interpretations

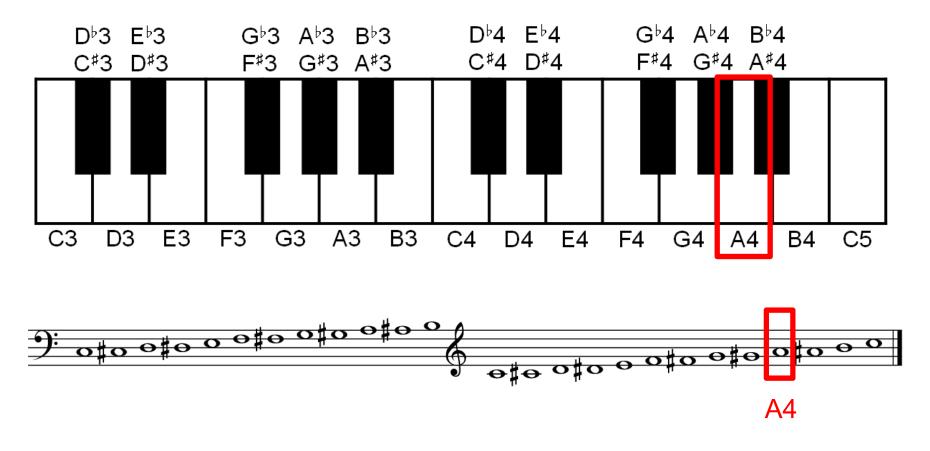


#### **Piano keyboard and notes**





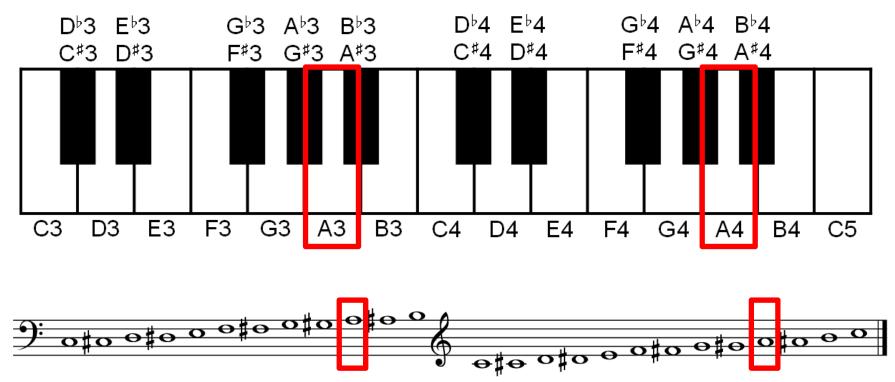
#### **Piano keyboard and notes**



 $A \triangleq$  pitch spelling attribute

 $4 \triangleq octave number$ 

#### **Piano keyboard and notes**





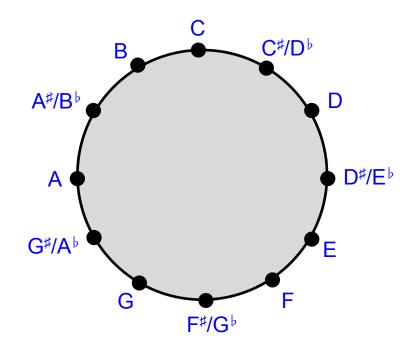


 $A \triangleq$  pitch spelling attribute

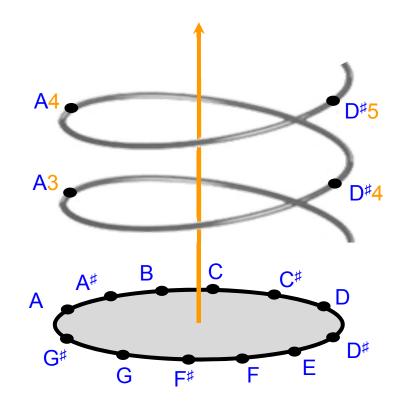
 $4 \triangleq octave number$ 

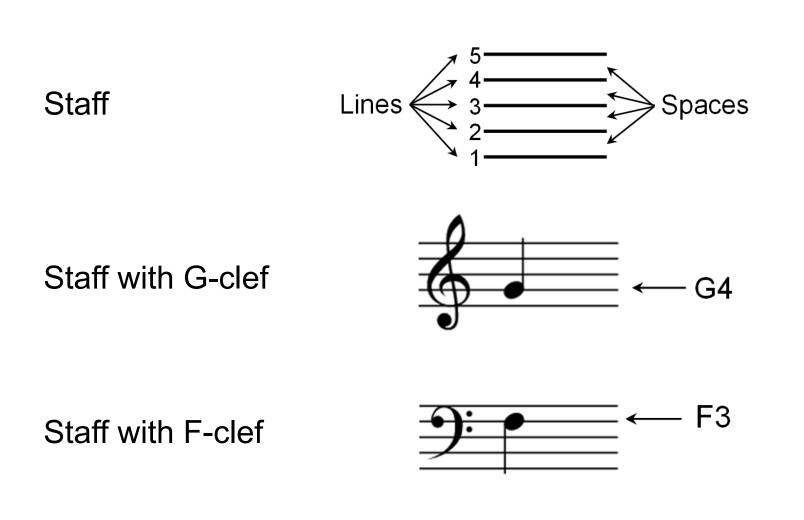
# Sheet Music RepresentationChromatic circleShepard's helix of pitch

Chroma  $\triangleq$  pitch spelling attribute



Tone height  $\triangleq$  octave number





Musical score of a C-major scale



Musical score of a C-major scale

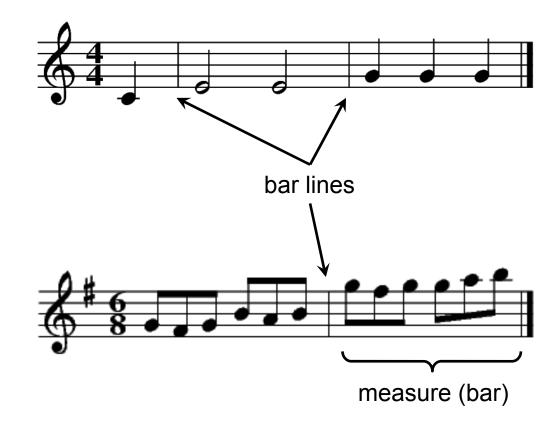


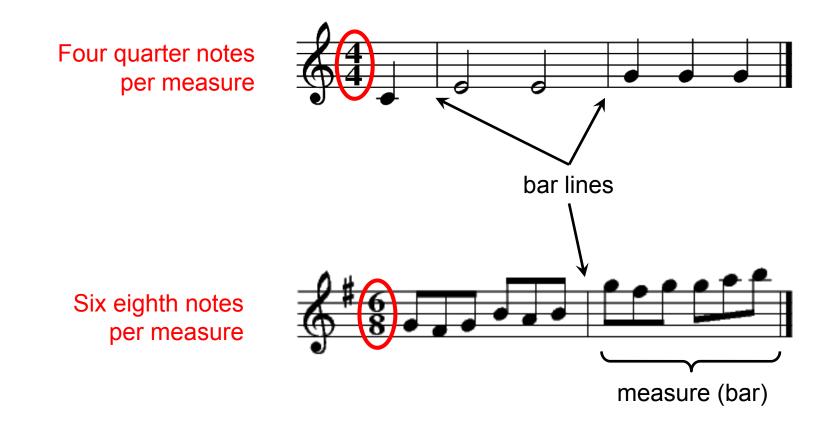
Musical score of a C-minor scale

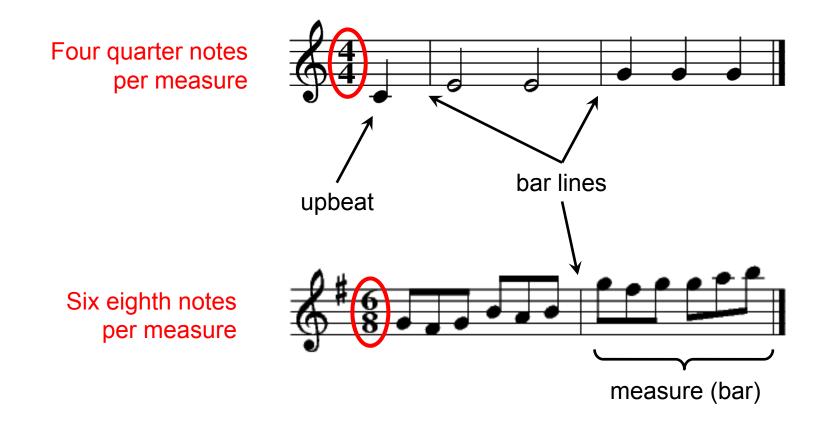














#### **Note durations**


#### Different durations of notes




#### Sheet Music Representation Staff systems



# Sheet Music Representation **Dynamics and articulation**















### Sheet Music Representation Types of score

- Full score: shows music for all instruments and voices; used by conductors
- Piano (reduction) score: transcription for piano
   Example: Liszt transcription of Beethoven symphonies
- Short score: reduction of a work for many instruments to just a fews staves
- Lead sheet: specifies only melody, lyrics and harmonies (chord symbols); used for popular music to capture essential elements of a song

#### Symbolic Representation


- Symbolic description of music
  - based on entities that have an explicit musical meaning
  - given in some digital format
  - can be parsed by a computer
- Note:
  - Scanned sheet music based on pixels
  - Digital audio file based on samples

are not regarded as being symbolic music formats

#### Symbolic Representation MusicXML

<note>
 <pitch>
 <step>E</step>
 <alter>-1</alter>
 <octave>4</octave>
 </pitch>
 <duration>2</duration>
 <type>half</type>
</note>



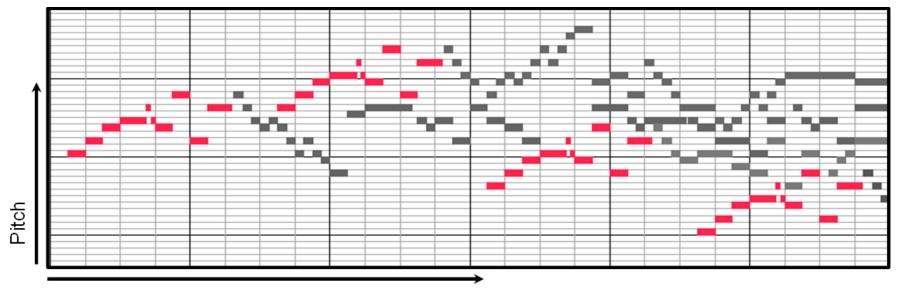






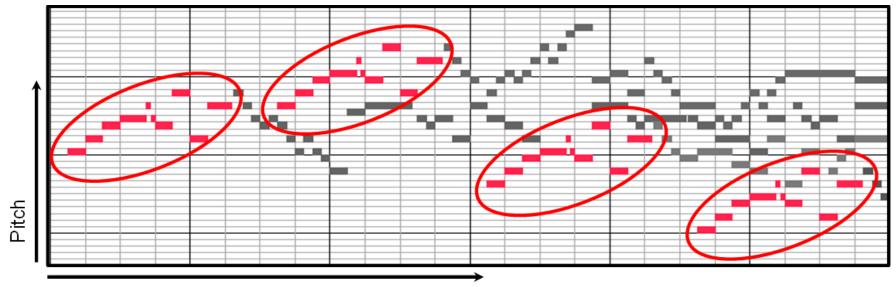
- Piano roll: music storage medium used to operate a player piano
- Perforated paper rolls
- Holes in the paper encode the note parameters onset, duration, and pitch
- First pianola: 1895





Time





Time

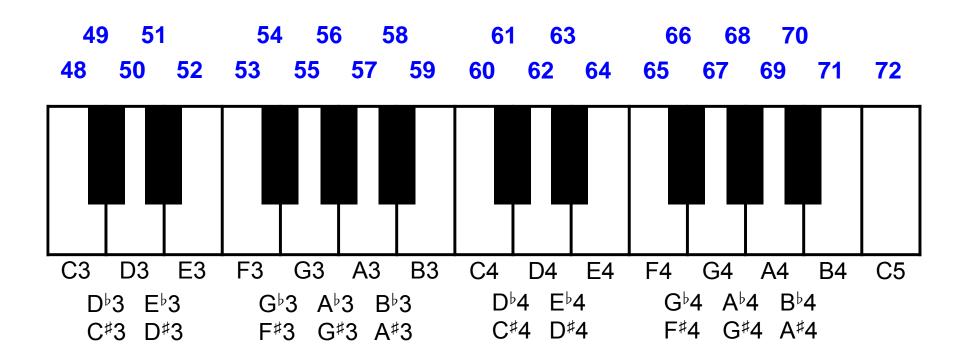
## Symbolic Representation MIDI representation

Musical Instrument Digital Interface (MIDI)

- Standard protocol for controlling and synchronizing digital instruments
- Standard MIDI File (SMF) is used for collecting and storing MIDI messages
- SMF file is often called MIDI file

#### Symbolic Representation MIDI representation

MIDI note numbers (MNN)  $\triangleq$  piano keys



# Symbolic Representation MIDI representation


MIDI note number (pitch)

 $p = 21, ..., 108 \triangleq piano keys$ 

 $p = 69 \triangleq concert pitch A4$ 

- Tempo measured in clock pulses or ticks (each MIDI event has a timestamp)
- Absolute tempo specified by
  - ticks per quarter note (musical time)
  - micro-seconds per tick (physical time)


# Symbolic Representation MIDI representation

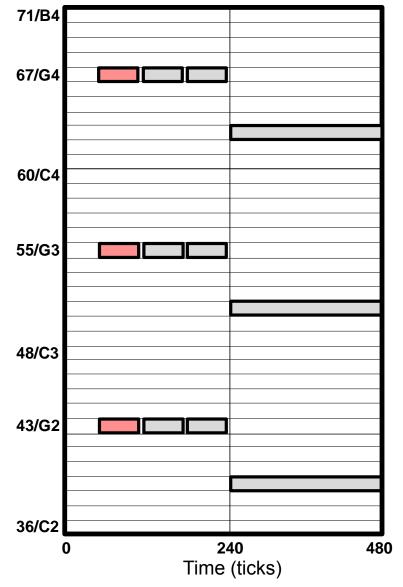


Time	Message	Channel	Note	Velocity
(Ticks)			Number	
60	NOTE ON	1	67	100
0	NOTE ON	1	55	100
0	NOTE ON	2	43	100
55	NOTE OFF	1	67	0
0	NOTE OFF	1	55	0
0	NOTE OFF	2	43	0
5	NOTE ON	1	67	100
0	NOTE ON	1	55	100
0	NOTE ON	2	43	100
55	NOTE OFF	1	67	0
0	NOTE OFF	1	55	0
0	NOTE OFF	2	43	0
5	NOTE ON	1	67	100
0	NOTE ON	1	55	100
0	NOTE ON	2	43	100
55	NOTE OFF	1	67	0
0	NOTE OFF	1	55	0
0	NOTE OFF	2	43	0
5	NOTE ON	1	63	100
0	NOTE ON	2	51	100
0	NOTE ON	2	39	100
240	NOTE OFF	1	63	0
0	NOTE OFF	2	51	0
0	NOTE OFF	2	39	0

### Symbolic Representation

#### **MIDI representation**

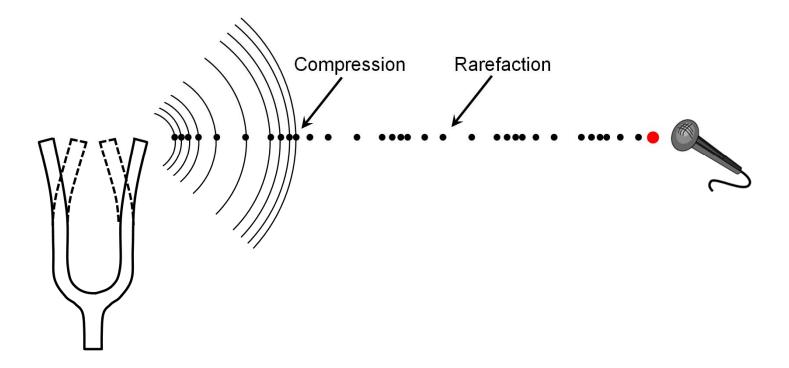


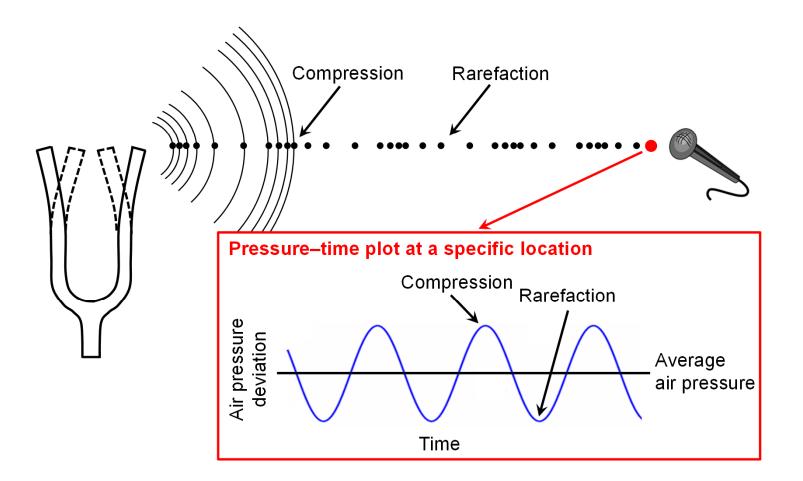


#### **Audio Representation**

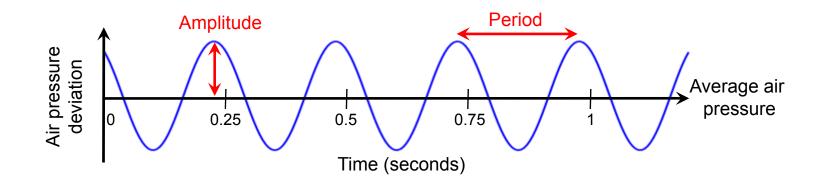
#### Various interpretations – Beethoven's Fifth

Bernstein	
Karajan	
Scherbakov (piano)	
MIDI (piano)	





- Audio signal encodes change of air pressure at a certain location generated by a vibrating object (e.g. string, vocal cords, membrane)
- Waveform (pressure-time plot) is graphical representation of audio signal
- Parameters: amplitude, frequency / period



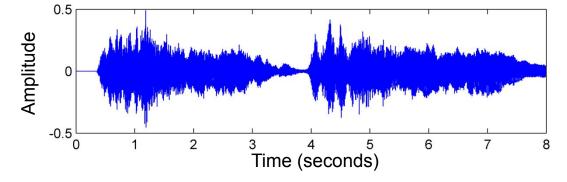
Pure tone (harmonic sound):

- Sinusoidal waveform
- Prototype of an acoustic realization of a musical note

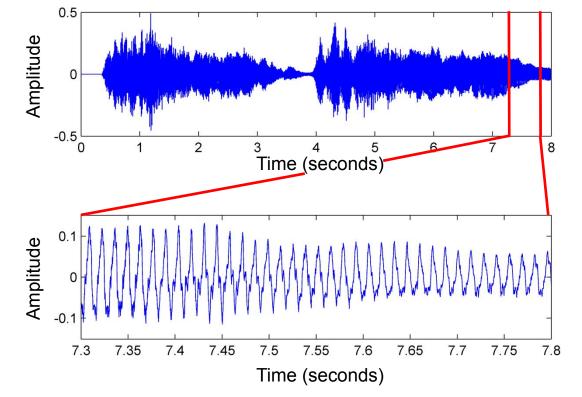
Parameters:

- Period p : time between to successive high pressure points
- Frequency  $f = \frac{1}{p}$  (measured in Hz)
- Amplitude *a* : air pressure at high pressure points

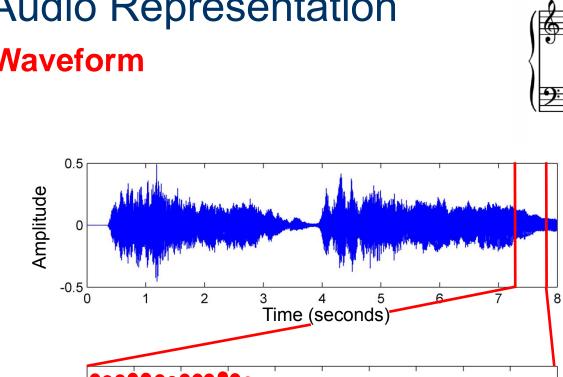












7.5

7.55

Time (seconds)

7.65

7.7

7.6

7.75

7.8



D2 (73.4 Hz)

37 periods within 500 ms section

#### **Audio Representation Waveform**

0.1

-0.1

7.3

7.35

7.4

7.45

Amplitude

# Audio Representation **Sound**

- Sound: superposition of sinusoidals
- When realizing musical notes on an instrument one obtains a complex superposition of pure tones (and other noise-like components)
- Harmonics: integer multiples of fundamental frequency

1. Harmonic	(e.g. 440 Hz)
2. Harmonic ≙ first overtone	(e.g. 880 Hz)
3. Harmonic ≙ second overtone	(e.g. 1320 Hz)

- Example: A4 (also called concert pitch)  $\triangleq$  440 Hz
- Slight changes in frequency have no effect on perceived pitch (pitch ≙ entire range of frequencies)

Equal-tempered scale: A system of tuning in which every pair of adjacent notes has an identical frequency ratio

#### Western music: 12-tone equal-tempered scale

- Each octave is divided up into 12 logarithmically equal parts
- Notes correspond to piano keys: p = 21 (A0) to p = 108 (C8)
- Referenz or standard pitch:  $p = 69 (A4) \triangleq 440 \text{ Hz}$
- Center frequency of a note with MIDI pitch p

$$F_{\text{pitch}}(p) = 2^{(p-69)/12} \cdot 440$$
 (Hz)

- **Semitone:** difference between two subsequent scale steps
- Ratio of frequencies one semitone apart is constant:

 $F_{\text{pitch}}(p+1)/F_{\text{pitch}}(p) = 2^{1/12} \approx 1.059463$ 

- Cent: 1200 cents per octave (by definition)
   100 cents per semitone (equivalent definition)
- Ratio of frequencies one cent apart is constant:

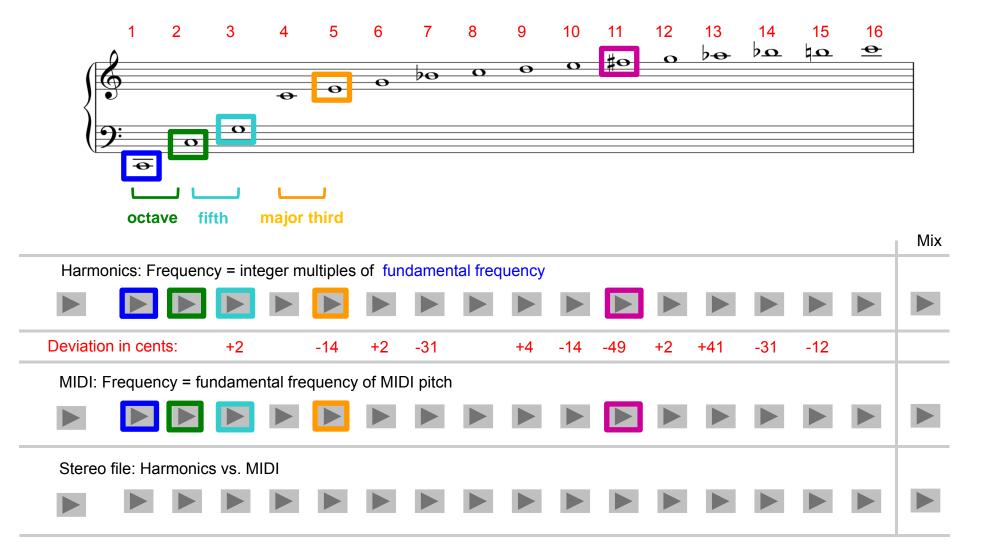
 $2^{1/1200} \approx 1.0005777895$ 

• Difference in cents between two frequencies  $\omega_1$  and  $\omega_2$ :

$$\log_2\left(\frac{\omega_1}{\omega_2}\right) \cdot 1200$$

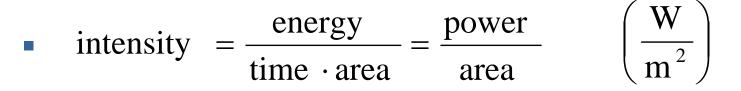
- Just noticeable difference = threshold of what is perceptible
  - varies from person to person
  - depends on other aspects such as the timbre
  - 25 cents recognizable by most people
  - 10 cents recognizable only by trained listeners

#### Audio Representation Harmonics



- Intensity of a sound
- Energy of the sound per time and area
- Loudness: subjective (psychoacoustic) perception of intensity (depends on frequency, timbre, duration)

Intensity *I* measured in dB:



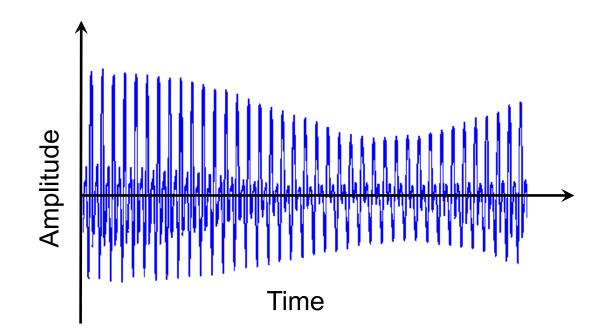
- Decibel (dB): logarithmic unit to measure intensity relative to a reference level
- Reference level: threshold of hearing (THO)  $I_{\text{TOH}} := 10^{-12} \text{ W/m}^2$

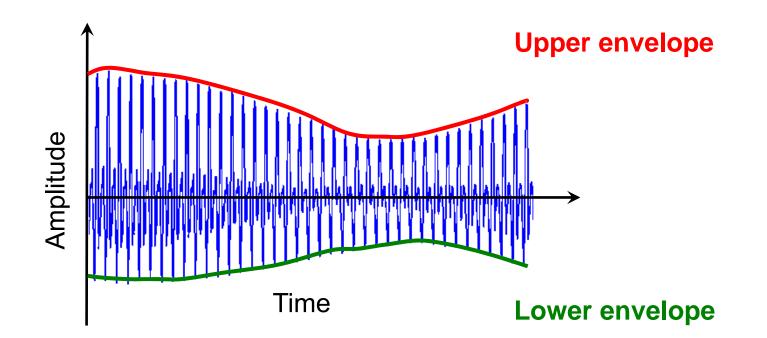
$$dB(I) := 10 \cdot \log_{10} \left(\frac{I}{I_{\text{TOH}}}\right)$$

• Examples:

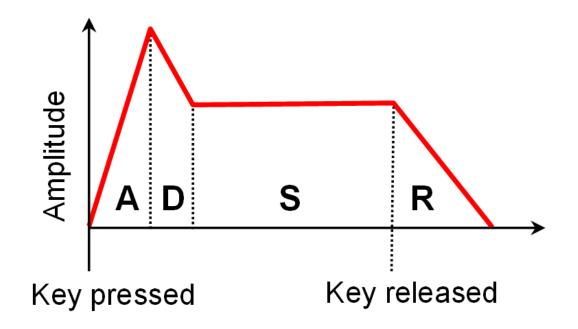
 $I = 10 \cdot I_{\text{TOH}} \rightarrow I \text{ has a sound level of } 10 \text{ dB}$  $I = 100 \cdot I_{\text{TOH}} \rightarrow I \text{ has a sound level of } 20 \text{ dB}$ 

Source	Intensity	Intensity level	× TOH
Threshold of hearing (TOH)	10 <sup>-12</sup>	0 dB	1
Whisper	<b>10</b> <sup>-10</sup>	20 dB	10 <sup>2</sup>
Pianissimo	10 <sup>-8</sup>	40 dB	104
Normal conversation	10 <sup>-6</sup>	60 dB	10 <sup>6</sup>
Fortissimo	10 <sup>-2</sup>	100 dB	10 <sup>10</sup>
Threshold of pain	10	130 dB	10 <sup>13</sup>
Jet take-off	10 <sup>2</sup>	140 dB	10 <sup>14</sup>
Instant perforation of eardrum	104	160 dB	10 <sup>16</sup>



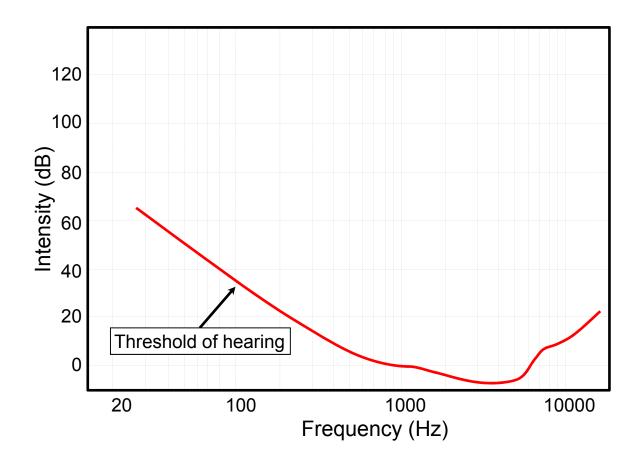


ADSR model: attack (A), decay (D), sustain (S), and release (R) phase



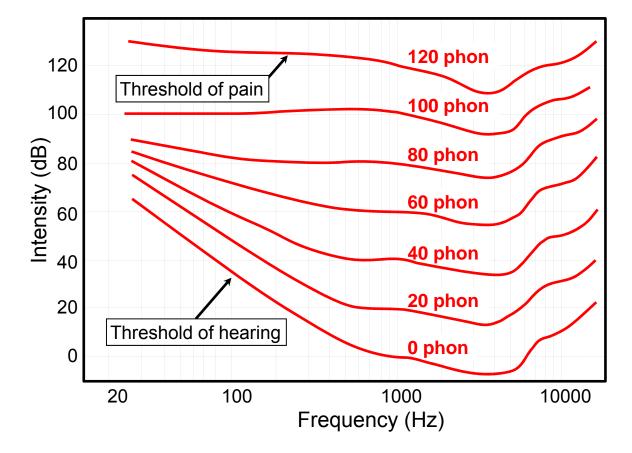
### Audio Representation Loudness

Equal-loudness contours (phon)



### Audio Representation Loudness

Equal-loudness contours (phon)



## Audio Representation Timbre

 Quality of musical sound that distinguishes different types of sound production such as voices or instruments

Tone quality

- Tone color
- Depends on energy distribution in harmonics

### Audio Representation

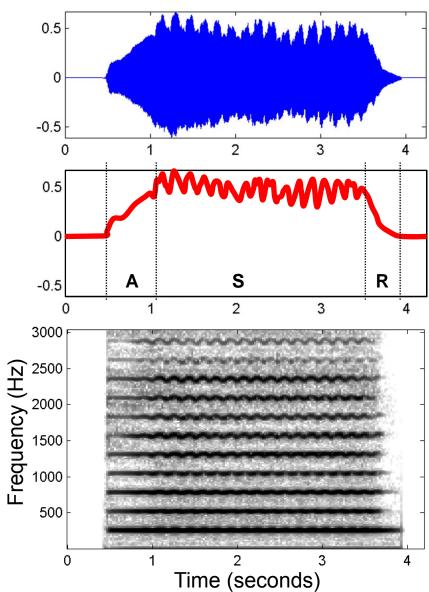
Piano playing note C4 (261.6 Hz)

### Audio Representation

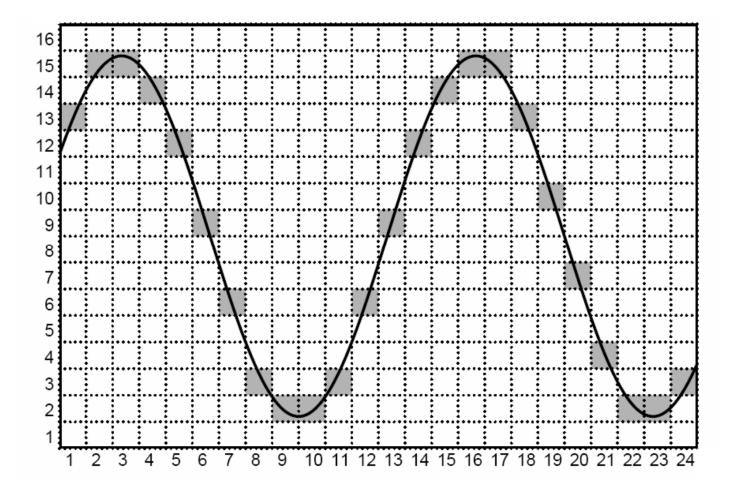
Violine playing note C4 (261.6 Hz)

Vibrato: Frequency modulations

Tremolo: Amplitude modulations



## Audio Representation **Digitization**



### Audio Representation **Digitization**

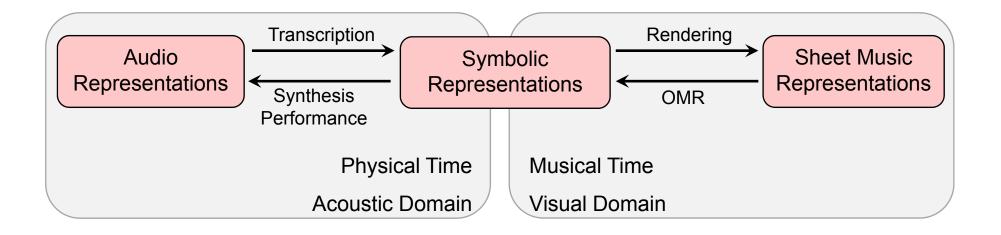
- Convertion of continuous-time (analog) signal into a discrete signal
- Sampling (discretization of time axis)
- Quantization (discretization of amplitudes)

Examples:

- Audio CD: 44100 Hz sampling rate 16 bits (65536 values) used for quantization
- Telephone: 8000 Hz sampling rate

8 bits (256 values) used for quantization

#### **Music Representations**



OMR = optical music recognition

Process of transforming sheet music into a symbolic representation

### Music Representations **OMR**

Original score



OMR score



### Music Representations **OMR**

Original score



OMR score

